MIKE-X

HAZARDOUS AREAS Pendant control station (Ex)











Explosion proof pendant control station for auxiliary control. Rugged, sturdy and easy to handle, Mike-X is designed for heavy industry in potentially explosive areas.

FEATURES

- · Pendant control station for use in industrial areas and hazardous locations for ATEX and IECEx zones 1, 2, 21, 22.
- · Reduced installation and wiring time and costs: the optimized internal space enables easy and quick wiring.
- IP protection degree: Mike-X is classified IP65.
- Extreme temperature resistance: -20°C to +60°C and -50° C to +60°C only for EAC certificated versions.
- It features solid but light weight body made of powder epoxy painted aluminum or stainless steel AISI 316 (optional), resistant to temperature changes.
- · All materials and components used are shock and wear resistant and guarantee protection of the unit against water, dust and oils.

OPTIONS

- Available in configurations from 4 to 16 actuators.
- 1 or 2 speed switches with NO or NC contacts.
- Mechanical interlock to prevent simultaneous operation of opposite functions.
- Connecting bridges to reduce wiring time.
- · It can be equipped with thermal protectors and resistances as anti-condensation heaters (max. power 24W).

CERTIFICATIONS

- CE marking and EAC* certification.
- · Conformity to ATEX Standards EN 60079-0:2012, EN 60079-1:2014, EN 60079-31:2014.
- · Conformity to IECEx Standards IEC 60079-0:2012, IEC 60079-1:2014, IEC 60079-31:2013.

Fill in the "request form" to configure properly the product.

CERTIFICATIONS

	EN 60079-0:2012 Explosive atmospheres – Equipment – General requirements			
Conformity to Atex Standards	EN 60079-1:2014 Explosive atmospheres – Equipment protection by flameproof enclosures "d'			
	EN 60079-31:2014 Explosive atmospheres – Equipment dust ignition protection by enclosures "t"			
Conformity to IECEx Standards	IEC 60079-0:2012 Explosive atmospheres – Equipment – General requirements			
	IEC 60079-1:2014 Explosive atmospheres – Equipment protection by flameproof enclosures "d"			
	IEC 60079-31:2013 Explosive atmospheres – Equipment dust ignition protection by enclosures "t"			
Atex Certification	ITS16ATEX101535X			
IECEx Certification	ITS 16.0070X			
Atex Protection Type	II 2 G Ex db IIC T6 Gb			
	II 2 D Ex tb IIIC T85°C Db			
	Tamb: -20°C to +60°C			
IECEx Protection Type	Ex db IIC T6 Gb			
	Ex tb IIIC T85°C Db			
	Tamb: -20°C to +60°C			
Markings and homologations	CE S IEC IECEX EM**			

GENERAL TECHNICAL SPECIFICATIONS

On the standard of the standar	-20°C/+60°C			
Operational ambient temperature	-50°C/+60°C (for EAC certificated versions)			
IP protection degree	IP 65			
Oakla andrast	M25 x 1.5			
Cable entry*	M32 x 1.5			

TECHNICAL SPECIFICATIONS OF THE SWITCHES

Rated operational current	Max 250 Vdc / 1.1 A								
	Max 240 Vac / 3 A								
Rated frequency	50/60 Hz								
Wires	Min 0.75 mm ² - Max 2 mm ² (ATEX and IEC Ex)								
Anti-moisture heater (optional)	Maximum power 24W								
Γipo interruttore	1 speed	1 speed	1 speed	1 speed	1 speed	2 speeds			
Contacts	1NC (positive opening operation NC contacts (-)	1NO	2NC (positive opening operation NC contacts (+)	2NO	1NO+1NC (positive opening operation NC contacts (+)	2NO			
Scheme	[]	[\]	13 23	[\frac{13 23}{1\frac{1}{14 24}}	13 23	13 23 14 24			
Markings and homologations	C €								

OPTIONALS

Anti-condensation heater Stainless steel AISI 316 version



^{*} Threading must guarantee minimum 5 complete threads.

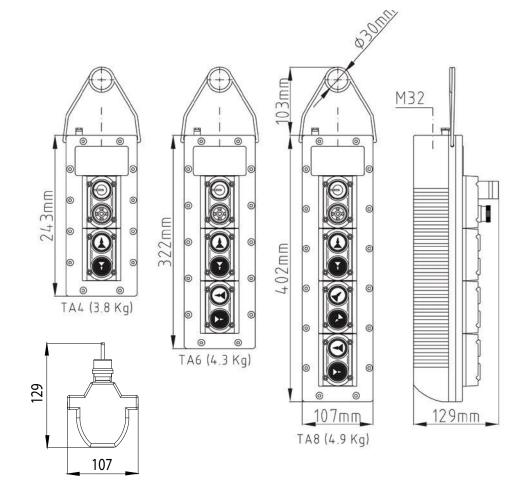
All the devices for cable entry (conduits, cable clamps, adapters) must be certified with minimum certification level as per valid certification of the pendant station.

** Not available on all versions.

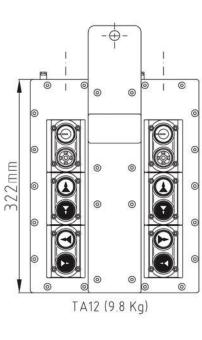
9

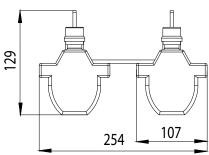
OVERALL DIMENSIONS (mm)

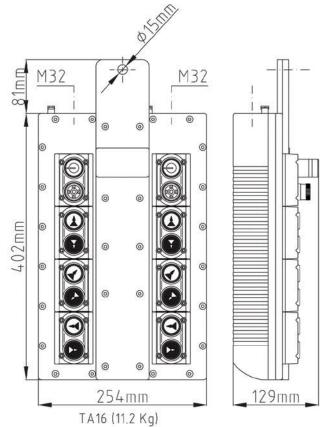
Simple



Double

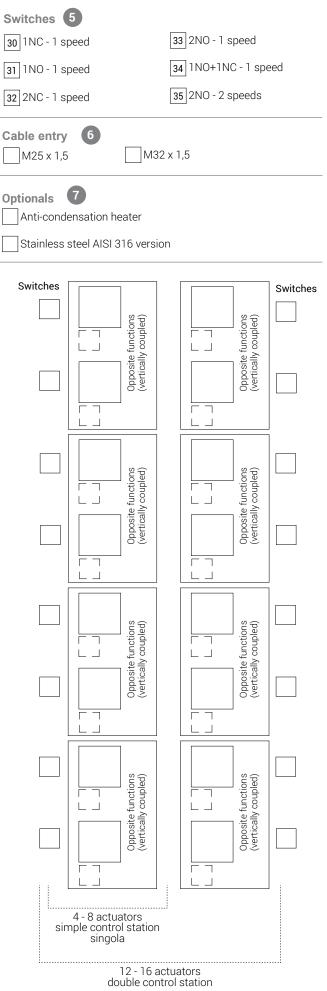






MIKE-X - REQUEST FORM FOR CONTROL STATION

Instructions Fill in the chart according to the following instructions: 1 Protection: tick the box to accept the type of protection provided. **EAC certified**: tick the box if you require EAC certified units. ATTENTION: for the EAC certificated version the anticondensation heater is mandatory. **3 Control station:** tick the box corresponding to the type of control station required (simple or double). Control elements: enter in the broken-line box the number corresponding to the control element required (from 1 to 25) according to the legend. If you choose **buttons with arrows**, mark the direction of the arrow into the corresponding box. Eg. 7 ATTENTION: opposite functions (eg. up /down) must be vertically coupled in columns and they are provided with mechanical interlock. **5 Switches**: ienter the number corresponding to the switch required (from 30 to 35) according to the legend. 6 Cable entry: tick the box corresponding to type of cable entry required. **Optionals:** tick the box corresponding to the eventual optionals required. Protection Tick the box to accept the type of protection provided. II 2 G Ex db IIC T6 Gb II 2 D Ex tb IIIC T85°C Db **ATEX IECEx** Ex db IIC T6 Gb Ex tb IIIC T85°C Db 2 EAC certified (version suitable for temperature from -50° C to +60°C) Control station 3 4 - 8 actuators: simple control station 12 - 16 actuators: double control station Control elements 4 [1] Emergency stop mushroom pushbutton Selector switch - 2 maintained positions 0/1 3 Key selector switch - 3 positions 1/0/2 (1/0 maintained - 0/2 spring return) 24 20 YELLOV





19